

Dual Enrollment Update (2020)

Dan Karalus Dual Enrollment Program Manager, OCHE

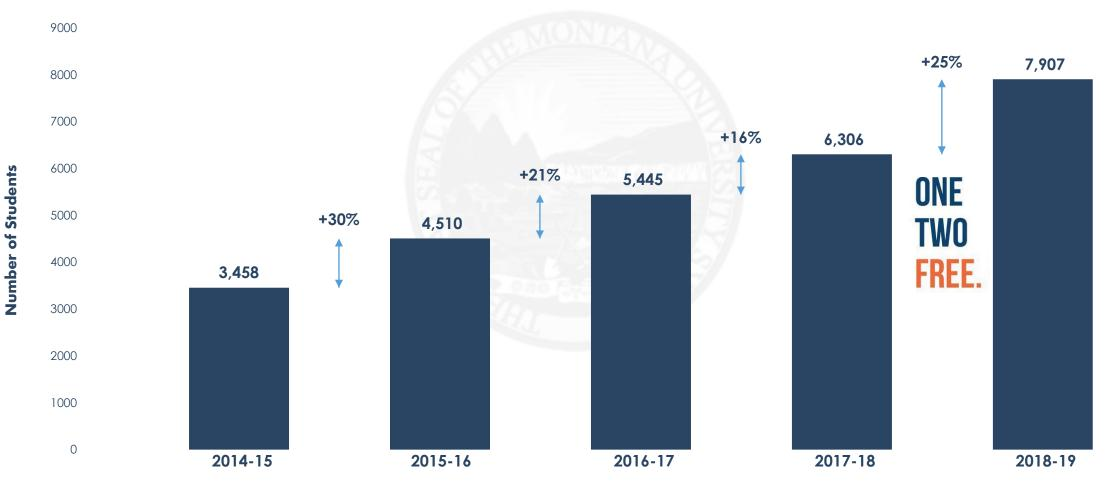
March 5-6, 2020

OCHE - ACADEMIC, RESEARCH, AND STUDENT AFFAIRS



Montana Dual Enrollment Students, 2014-15 to 2018-19

*Student counts are unduplicated by term. Year counts are total of Summer, Fall, Spring terms

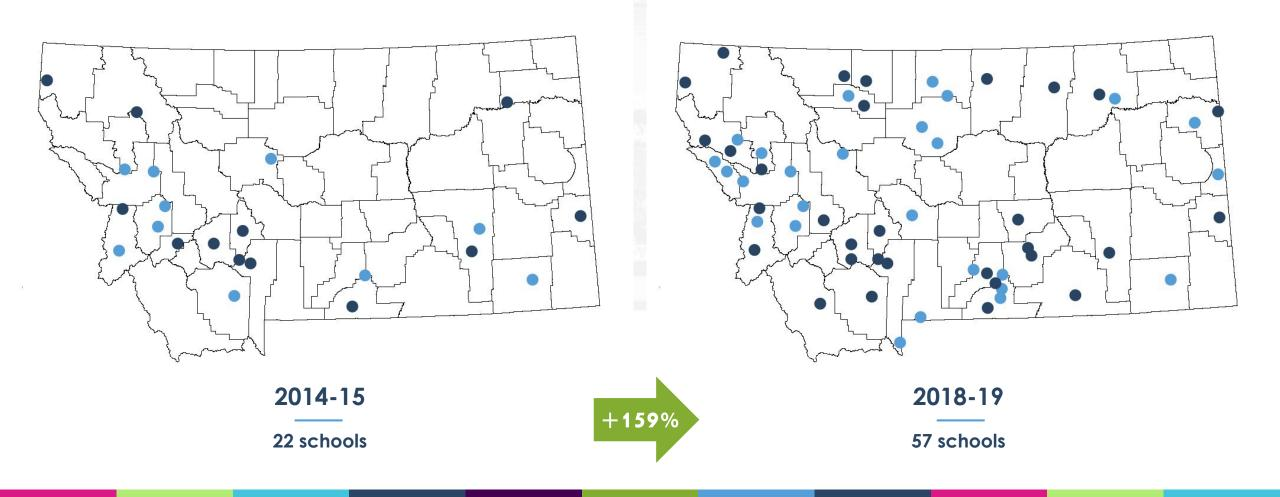


Academic Year



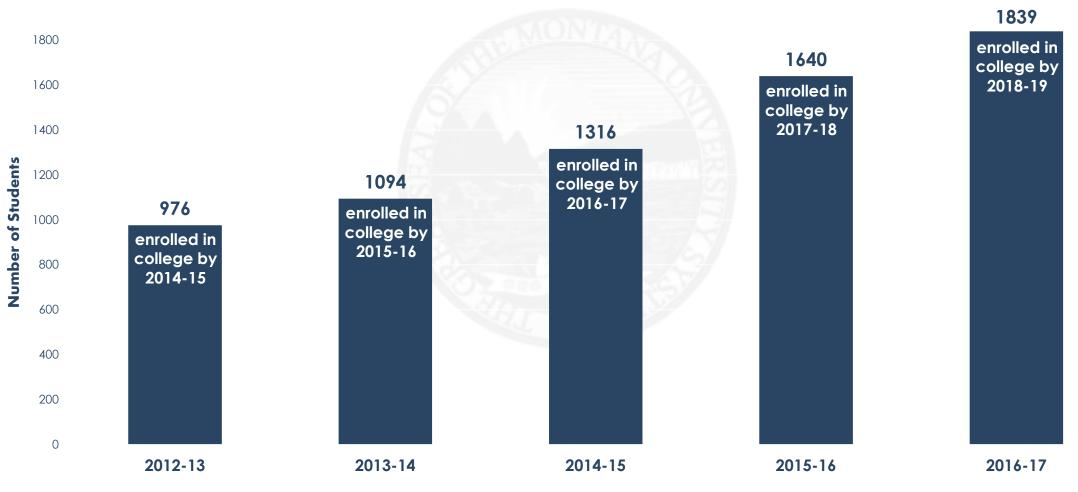
Concurrent Enrollment in Class B & C Public High Schools







MUS Dual Enrollment Students Matriculating to any MUS College within Two Years, 2012-13 to 2016-17 *Student counts are unduplicated by dual enrollment academic year.



Academic Year of Students' Last Dual Enrollment Term




GPA for MUS Students

All MUS Students vs. Dual Enrollment MUS Students

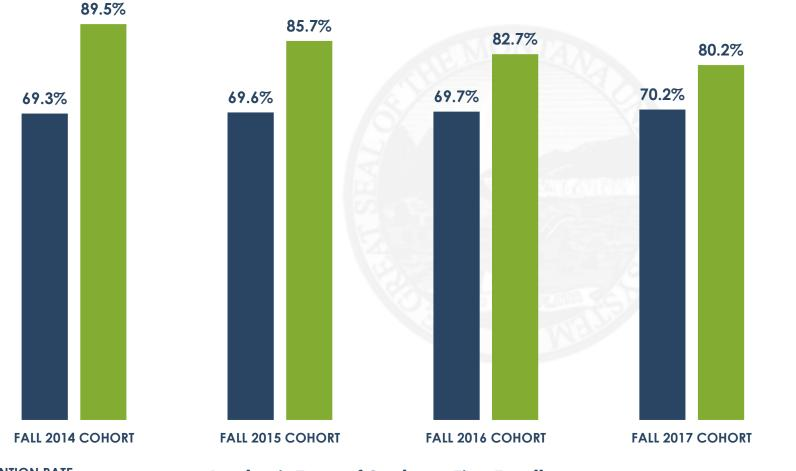
*New first time

Average First Term GPA









Retention Rates for MUS Students

All MUS Students vs. Dual Enrollment MUS Students

*Incoming transfers & undergraduates, Fall to Fall

MUS RETENTION RATE

Academic Term of Students' First Enrollment

Percent Retained in the MUS within First Year



	Bachelor's within Four Years		Associate's within Two Years	
Academic Year	MUS	Dual Enrollment	MUS	Dual Enrollment
2012-13	23%	34%	7%	11%
2013-14	26%	37%	9%	14%
2014-15	28%	41%	8%	13%
2015-16	30%	43%	8%	21%
2016-17			10%	20%
2017-18			12%	21%

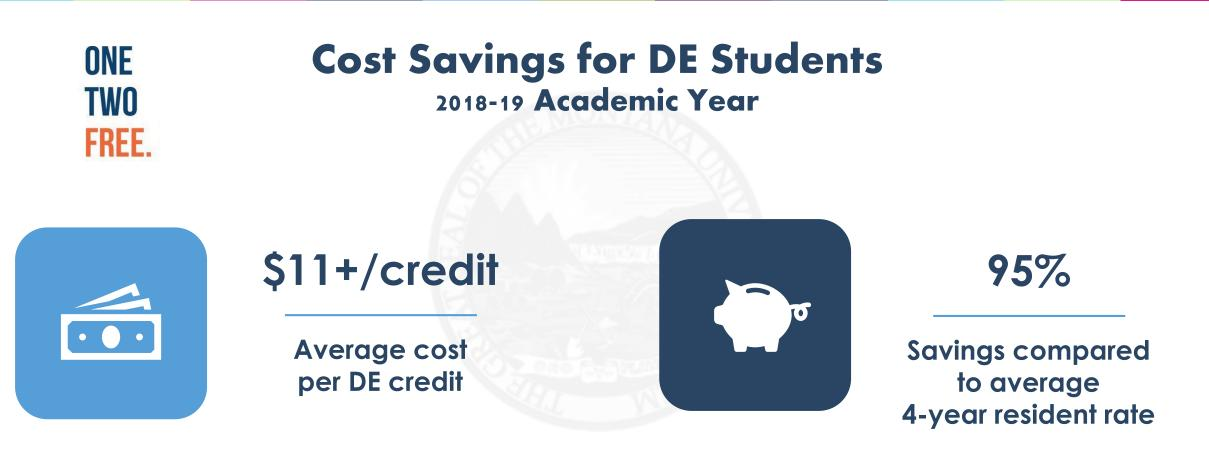
Graduation Rates for MUS Students

All MUS Students vs. Dual Enrollment MUS Students

*First-time, Full-time, Degree-seeking







Median Cost: \$0

*Savings includes 50% DE tuition rate, One-Two-Free program, & campus programs.



Dual Enrollment



(recent accomplishments)



Creative dual enrollment models



Access to new courses

Student success